2019

# Biannual Official Newsletter of Smt. B.K. Shah Medical Institute & Research Centre

Biannual Official Newsletter of Smt. B.K. Shah Medical Institute & Research Centre   MON'BLE PRESIDENT DR.DIAT SHAH   HON'BLE PRESIDENT DR.DIAT SHAH   HON'BLE CHANCELLOR,SVDU DR. RAJESH P.BHARANEY   2019   Dean: Dr.G. V.Shah   Chief Editor: Dr. Punit Singh   Assistant Professor, Ophthalmology   Co Editors: Dr. Aditya Agrawal   Assistant Professor, Contropaedics   Dr.Honeypal Singh Maharaul   Assistant Professor, General Surgery	MEDICAL APOGEEVOLUME-2				
DR.DIXIT SHAHDR HARSHAD SHAHDR. RAJESH P.BHARANEY2019Dean:Dr.G.V.Shah Chief Editor: Dr. Punit Singh Assistant Professor,Ophthalmology Co Editors: Dr. Aditya Agrawal Assistant Professor, Orthopaedics Dr.Honeypal Singh MaharaulDR. RAJESH P.BHARANEY2019	Smt. B.K. Shah Medical Institute &				
Chief Editor: Dr. Punit Singh Assistant Professor,Ophthalmology Co Editors: Dr. Aditya Agrawal Assistant Professor, Orthopaedics Dr.Honeypal Singh Maharaul				2019	
Sumandeep vidhyapeeth ,Piparia,Baroda,Gujarat.	Chief Editor: Dr. Punit Singh Assistant Professor,Ophtha Co Editors: Dr. Aditya Agray Assistant Professor, Orthop				

#### **MESSAGE FROM THE CHIEF EDITOR**



"The more that you read, the more things you will know, the more that you learn, the more places you'll go."—Dr. Seuss

Dear all, As the Editor-in-Chief of EBES newsletter, it gives me immense pleasure to share this newsletter. With the purpose of educating health professionals, the EBES core committee successfully completed the staff training program and PG orientation programs for the year 2019

#### **MESSAGE FROM THE DEAN**



#### **Dear Friends and Students,**

SBKS MI&RC has one of the best faculties in the country which is an acknowledged fact. It's this reason that SBKS MI&RC is chosen over other by the brightest of students.

The students of SBKS MI&RC are its pride and its strength. I hope to be able to interact with both, the faculty as well as the students and will try to address any problem that they bring, to the best of my abilities.

It will be my effort that all part of this college may function together harmoniously. It is my hope and dream that we take this institution to unprecedented heights. Towards this aim, I seek your sincere support.

#### Thanking You

# DEPARTMENT OF ANAESTHESIA CME on"Fluid Therapy"Held on 08-03-19



LAMP LIGHTING CEREMONY BY DIGNITORIES DR POOJA SHAH ASSISTANT PROFESSOR DEPT OF ANAESTHESIOLOGY WITH HER



GUEST SPEAKER INTENSIVIST STERLING HOSPITAL DR RITESH SHAH

DR MALINI MEHTA PROFESSOR FELICITATING DR TUSHAR CHOKSI PRIVATE ANESTHESIA PRACTICIONER



DR AKHILESH CHHAYA PROFESSOR FELICITATING DR HARSHAL NEPHROLOGIST DR JATIN PATEL ASSOCIATE PROFESSOR FELICITATING GUEST LECTURER



DR TEJASH SHARMA ASSISTANT PROFESSOR ORGANISING SECRETARY FECILITATING DR VIPUL GURJAR AS GMC OBSERVER

PARTICIPANTS

#### THE CME WAS CONDUCTED ON 08-MARCH-2019 ON FLUID THERAPY BY DEPARTMENT OF ANAESTHESIA

Name of Organizing Chairperson was Dr. Dinesh Chauhan (HOD, Department of Anesthesia, SBKS MI & RC) Name of Organizing Secretary Dr.Tejash Sharma (Asst.Prof. Department of Anesthesia, SBKS MI & RC)

Feedbacks of all the 151 participants were collected in pre structured Performa at the end of CME. Most of participants were satisfy with flow of CME and contain we have covered in CME. most of consultant and residentssuggested to conduct full day CME .Overall programme was good and informative.

#### **DEPARTMENT OF COMMUNITY MEDICINE**

<u>CME- "Training programme on Geographical information system:</u> <u>Basic concepts & application" Held on 21-02-19 & 22-02-19</u>

Photographs

CME:- Working together for Public Health



Banner

**Registration Desk** 



### THE CME WAS CONDUCTED ON 21ST AND 22ND FEB ON TRAINING PROGRAMME ONGEOGRAPHICAL INFORMATION SYSTEM:BASIC CONCEPTS & APPLICATION BY DEPARTMENT OF COMMUNITY MEDICINE

Name of Organizing Chairperson was Dr. NirajPandit,

Prof.& Head, Department of Community Medicine, SBKS MI & RC, Piparia Name of Organizing Secretary Dr. Divyang Patel,

Associate Professor, Department of Community Medicine, SBKS MI& RC, Piparia The main objectives of this workshop were:

- > To sensitize the participants on basic principles GIS software and its application.
- To a sound overview of various GIS software
- Hand on by the participants on the freely available GIS software so that they can use it by own.

Feedback of all the 09 participants were collected in pre structured Performa at the end of training program.

Participants have delighted in and taken in a great deal in an agreeable domain. According to participants' feedback, the style and the information on a large portion of the moderators were stunning. The

workshop was an involvement with itself, simple and agreeable and profoundly amazing for clarifying idea of basic principles and application of GIS software.

#### **DEPARTMENT OF MEDICINE**


#### CME on "Medical, Surgical & Social Aspects of Renal transplant" Held on 21-02-19



Reception Counter



Inauguration was done by Respected speaker Dr.Vasant Patel(Senior Consultant), Dr Harshal Joshi(Nephrologist),Dr.Gaurav Nahar(Urosurgeon), Dr.Hetal Pandya (Head, Dept. of General Medicine Medicine),Dr J.D.Lakhani



Dr. Vasant Patel (Senior Consultant)

Topic : Introduction of Renal Transplant



Dr. Harshal Joshi (Consultant Nephrology)

Topic : Medical Aspect of Renal Transplant

# THE CME WAS CONDUCTED ON 21ST FEB 2019 ON MEDICAL, SURGICAL & SOCIAL ASPECTS OF RENAL TRANSPLANT BY DEPARTMENT OF MEDICINE

Name of Organizing Chairperson was Dr. Hetal Pandya Prof.& Head, Department of Medicine, SBKS MI & RC, Piparia Name of Organizing Secretary Dr. Hiral Barot, Associate Professor, Department of Medicine, SBKS MI& RC, Piparia.

The objective of CME was to explain about the introduction of renal transplant, medical aspects of renal transplantation, surgical aspects and social aspects of renal transplant.

Feedbacks of all 279 participants were collected in pre structured Performa at the end of workshop.


Most of participants were satisfied with the flow of conference, workshop and content we covered in the conference. Most of the participants suggested conducting two days workshop to improve the theoretical and practical knowledge. Overall all the participants were extremely satisfied with the conference.

## **Medical education unit**

# <u>CME on "Curriculum implementation supporting programme"</u> <u>Held on 08-05-19 to 10-05-19</u>



Particpants attending the ice breaking and system Dr Pravin Singh Explaing the core asects of CBME approach



## **DEPARTMENT OF OPHTHALMOLOGY**

## CME on "Cornea update" Held on 17-03-19



Lecture on Corneal Dystrophy by Dr. Meeta Mungale



Lecture on Preoperative workup for Refractive Surgeries by Dr. Monika Jethani



#### THE CME WAS CONDUCTED ON 17-03-2019 ON CORNEA UPDATE BY DEPARTMENT OF OPHTHALMOLOGY

Name of Organizing Chairperson : Dr. R N Kothari Prof.& Head, Department of Ophthalmology, SBKS MI & RC, Piparia. Name of Organizing Secretary: Dr. Zeel Patel Department of Ophthalmology, SBKS MI& RC, Piparia.

The Objective of CME was to learn about the CORNEA. The CME was fruitful and knowledge on cornea was improved. Delegates were overall satisfied with CME.

Feedbacks of all the 27 participants were collected in pre structured Performa at the end of workshop. Most of participants were satisfy with flow of CME and contain we have covered in workshop. As it was related to

practical skills, most of participants suggested to conduct one full day CME because they feel shortage of time.

## **DEPARTMENT OF OBSTETRICS & GYNECOLOGY**

## CME on "Cervical cancer screening" Held on 06-03-19



Welcome speech by Dr.Bakul Leuva



The audience keenly listening to the session about pap smear- a simple life saving screening procedure



Felicitation of chief guest Dr.Uday Tilavat by Professor and Hod of Obgyn Department Dr.Bakul Leuva Sir THE CME WAS CONDUCTED ON 06-03-2019 ON CERVICAL CANCER SCREENINGBYDEPARTMENT OF OBSTETRICS AND GYNAECOLOGY

Name of Organizing Chairperson: DrBakulLeuva Name of Organizing Secretary: Dr Rita Gaikwad.

The Objectives of CME was to1) Highlight points of cervical cancer screening2) Cervical cancer screening from a pathologist view.

The CME programme began on time at 2:00 pm .Openingremarks were given by the chief guest . A half hour session on examination and visualization of cervix followed by pap smear procedure was taken up by resident and faculty of obstetrics department. Then a half hour session on cervical pap smear was taken up by faculty of pathology department.


All four sessions were started on time and ended on time with sufficient time followed by discussion of 5 minutes duration. The sessions were interactive and interesting.

## **DEPARTMENT OF ORTHOPAEDIC**

## "inSYNC CME Programme" Held on 05-07-19



Dr Presentation Title: Present or Perish



#### THE CME WAS CONDUCTED ON 05-07-2019, ON"INSYNC CME PROGRAMME" BY DEPARTMENT OF ORTHOPAEDIC

Name of Organizing Chairperson: .Dr. PareshGolwala. (Additional Dean, SBKSMIRC), Name of Organizing Secretary: Dr. RishitSoni Objectives of CME was To learn to impart high impact power point presentations for PG students Venue : Demo Room, Department of orthopaedic, Time-2pm to 4:30pm, Date:05-07-2019 Brief Information on Proceeding:

- 2 PM welcome speech by Prof. Dr. Paresh Golwala followed by clinical casepresentation & discussion.
- 3 PM Presentation on "Present or Perish" by Dr. Urang Patel and Dr. Prasanth Dass regarding presentation skill
- 4 PM Discussion
- 4:30 PM vote of thanks by Prof. Dr Sarvang Desai

Conclusion: All PG residents were confident enough to deliver a high impact clinical presentations.

## **DEPARTMENT OF PHARMACOLOGY**

## WORKSHOP on" Pharmacovigilance-Awareness; Hands on technique to fill ADR forms & CAUSALITY ASSESSMENT" Held on 01-03-19

Pharmacovigilance Workshop Held On 1-03-19



Participants Of The Workshop





THE WORKSHOP WAS CONDUCTED ON 01-03-2019 ON" PHARMACOVIGILANCE-AWARENESS: HANDS ON TECHNIQUE TO FILL ADR FORMS & CAUSALITY ASSESSMENTBY DEPARTMENT OF PHARMACOLOGY

Name of Organizing Chairperson: Dr. B. M. Sattigeri

Name of Organizing Secretary: Dr. Jayant Patharkar

Objectives of CME were For Training of Pharmacovigilance activity.

Pre and Post session Questionnaire and filling up the feedback forms the workshop was ended in time, all actively participated during the workshop and group discussion.

# DEPARTMENT OF PEDIATRICS CME on"Neonatology update" Held on 19-03-19



## DEPARTMENT OF PHARMACOLOGY NATIONAL SEMINAR on "Antibiotic use: past, present& future" Held on 05-04-19

National Seminar 05-04-2019

Antibiotic Use: Past, Present & Future



Lecture 1 History Of Antibiotic Use



Lecture 2 Principles To Guide Antibiotic Therapy

#### THE SEMINAR WAS CONDUCTED ON 05-04-2019 ON ANTIBIOTIC USE: PAST, PRESENT& FUTURE BY DEPARTMENT OF PHARMACOLOGY

Name of Organizing Chairperson : Dr. B. M. Sattigeri

Name of Organizing :Dr. Shruti V. Brahmbhatt

Objectives of CME was To curb the problem of antibiotic resistance.

Pre and Post session Questionnaire and filling up the feedback forms the workshop was ended in time, all actively participated during the workshop and group discussion.

## DEPARTMENT OF PHYSIOLOGY CME on "Mind Body Healing Therapies" Held on 25-04-19





#### THE CME WAS CONDUCTED ON 25-04-2019MIND BODY HEALING THERAPIES BY DEPARTMENT OF PHYSIOLOGY

Name of Organizing Chairperson:Dr. J M Harsoda, Prof.& Head, Department of Physiology, SBKS MI & RC, Piparia Name of Organizing Secretary: Dr. Geetanjali Purohit, Asso. Professor, Department of Physiology, SBKS MI & RC, Piparia. The main objectives of this workshop were:

 To sensitize the participants for Concept of mind, brain & body and Role of

different brain areas for mind-body communication

 To a sound overview of neural pathways for impulsive reaction, and thoughtful

mature response.

 Introduction to various techniques as "Mind-Body healing methods with special

reference to hypnotherapy" and "Demonstration of Pain Management through self-hypnosis"

Hand on–Yog-NindraSession

## DEPARTMENT OF RESPIRATORY MEDICINE WORKSHOP on "Spirometry" Held on 16-02-19



Dean sir addressing the audience



Panel discussion

#### THE CME WAS CONDUCTED ON 16-02-2019 ON SPIROMETRY BY DEPARTMENT OF RESPIRATORY MEDICINE .

Name of Organizing Chairperson and Secretary : Dr.Arti D Shah,Prof& HOD, Department of Respiratory .Medicine, S.B.K.S MI & RC, Pipariya

This CME is organized to sensitize faculties post graduates students and other students of the medical college to the application of PFT.

The main objectives of this CME: To know the application of PFT47 delegates registered for the CME.

The whole program was very informative and interactive. The CME helped understanding with PFT. Interaction and audience participation was very good.

# CASE REPORT

## **1.ANAESTHESIA**

#### "AWAKE NASAL FIBEROPTIC INTUBATION IN A PATIENT OF ORAL SUBMUCOUS FIBROSIS WITH NIL MOUTH OPENING: A CASE REPORT."

Authors: Dr Sara Mary Thomas<sup>1</sup>, Dr Jatin Patel<sup>2</sup>, Dr Malini Mehta<sup>3</sup>, Dr Fatema Miyajiwala<sup>4</sup> Associate Professor<sup>1</sup>, Associate Professor<sup>2</sup>, Professor<sup>3</sup>, MD Resident<sup>4</sup>Department of Anesthesiology, Smt. B. K. Shah Medical Institute and Research Centre, Sumandeep Vidyapeeth Deemed to be University, Vadodara, Gujarat, India.

#### **Corresponding Author:**

Dr Sara Mary Thomas Associate Professor, Department of Anesthesiology Smt. B. K. Shah Medical Institute and Research Centre,

**Abstract:** Oral submucous fibrosis (OSMF) is a premalignant lesion of the buccal mucosa. In the later advanced stage of OSMF a fibrous band that restricts mouth opening (trismus) is characteristic. Due to nil mouth opening, difficult airway is anticipated and it can be secured by blind nasal intubation, fiberoptic, retrograde intubation or tracheostomy.

#### **2.ORTHOPAEDIC**

#### **TITLE: MEGAPROSTHESIS IN GCT OF PROXIMAL FEMUR**

#### Authors: Dr Manish Shah, Dr Sarvang Desai, Dr Paresh Golwala ABSTRACT

**INTRODUCTION:** Giant cell tumor (GCT) is a benign, locally aggressive bone tumor with a high rate of local recurrence. GCT mainly involves the epiphysis of long bones in young adult, most commonly in the distal femur, proximal tibia and distal radius. It is a locally aggressive osteolytic neoplasm of young adult with a chance of 10% malignant transformation or recurrence. The occurrence of primary GCT in the proximal femur is relatively rare accounting to only 1-10%. Hence reconstruction of the proximal femur for GCT is challenging owing to its proximity to the hip joint and its biomechanics. **MATERIALS AND METHODS:** We present a case of a 19-year-old male who presented with pain in his left groin for 7 months which was dull aching, non radiating and associated with weight bearing on left lower limb. Patient has difficulty squatting and cross leg sitting. Patient gives no history of trivial trauma, fever or any other complaints. On examination, flexion of hip was possible only upto 90 degrees with no FFD and restricted rotations (internal and external) in both extension (10 and 20 degrees) and flexion (0 degrees both). Plain radiograph shows eccentric radiolucent lytic lesion of the proximal femur with thinned out cortex.MRI reported GCT of 8 x 4 x4 cm size in the epi-metadiaphyseal region of the femur extending from the head into the inter trochanteric region. Trucut biopsy proved osteoclast like multinucleate giant cells, suggestive of GCT which was later confirmed on excision. **RESULT:** Wide resection and replacement with proximal femur mega-prosthesis was done. Patient was mobilized early and was walking without assistance and had no recurrence when came for follow-up 6months post operatively. **CONCLUSION**: Mega prosthetic arthroplasty is advantageous over other standard treatment methods considering early mobilization, unassisted ambulation and least rates of recurrence.